2022 Annual Report
Canadian Energy
Efficiency Voluntary
Agreement for
Set-Top Boxes and Small
Network Equipment



Prepared on behalf of the Steering Committee by: D+R International 1751 Pinnacle Drive, Suite 600 McLean, Virginia 22102

# **TABLE OF CONTENTS**

EXECUTIVE SUMMARY	3
OVERVIEW OF CEEVA	4
CEEVA Objective	4
CEEVA Signatories and Steering Committee	5
Energy Efficiency Commitments	5
Data Aggregator Role	6
New Feature Allowances	6
CEEVA STB	7
Set-Top Box Market Coverage	7
Set-Top Boxes Covered	7
Set-Top Box Testing	7
Set-Top Box Service Provider Commitments	8
Report on Set-Top Box Procurement	8
Set-Top Box Energy-Efficiency Trends and Baseline	8
CEEVA SNE	10
Small Network Equipment Covered	10
Small Network Equipment Testing	10
Small Network Equipment Service Provider Commitments	10
Report on Small Network Equipment Procurement	11
Small Network Equipment Energy Efficiency	11
ENERGY-EFFICIENCY INFORMATION FOR CONSUMERS	13
CONCLUSION	13
APPENDIX A: TIER 2 SET-TOP BOXES RECEIVED IN 2022 BY SERVICE PROVIDER SIGNATORIES	14
APPENDIX B: TIER 2 SMALL NETWORK EQUIPMENT RECEIVED IN 2022 BY SERVICE PROVIDER SIGNATORIES	17
APPENDIX C: AVAILABILITY OF ENERGY-EFFICIENCY INFORMATION FOR CONSUMERS	20

# **LIST OF TABLES**

Table 1: Received Set-Top Box Units by Category 2017-2022	8
Table 2: Weighted Average TEC of New Set-Top Boxes, by Category 2017-2022	8
Table 3: Percentage of Set-Top Boxes Received by Category 2017-2022	9
Table 4: Total Units Received in 2022 and Number Meeting Energy-Efficiency Levels, by Small Network Equipment Type	11
Table 5: Weighted Average Idle Mode Power Consumption for Small Network Equipment Purchased in 2020-2022	12
Table 6: Tier 2 Set-Top Boxes Received by Service Provider Signatories in 2022	15
Table 7: Set-Top Box Base Allowances	16
Table 8: Set-Top Box Feature Allowances	16
Table 9: Tier 2 Small Network Equipment Received by Signatories in 2022	18
Table 10: Small Network Equipment Feature Allowances	
Table 11: Consumer Set-Top Box Energy-Efficiency Information	20
Table 12: Consumer Small Network Equipment Energy-Efficiency Information	20
LIST OF FIGURES	
Figure 1: Weighted Average Energy Consumption of Purchased Set-Top Boxes	3
Figure 2: Weighted Average Energy Usage of New SNE, Relative to Broadband Download Speed 2020-2022	4
Figure 3: Weighted Average TEC of New Set-Top Boxes, by Category 2017-2022	9
Figure 4: Small Network Equipment, by Equipment Type	11
Figure 5: Average Fixed Broadband Download Internet Speed 2020-2022	

#### **EXECUTIVE SUMMARY**

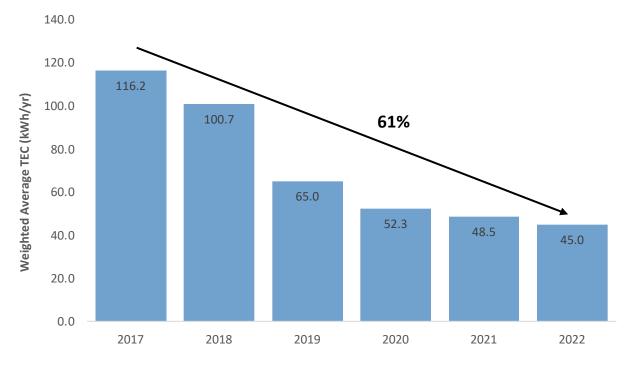
The Canadian Energy Efficiency Voluntary Agreements ("CEEVA") are a collaboration between the largest Internet and Pay TV service providers and consumer electronics manufacturers, in consultation with Natural Resources Canada (NRCan), to improve the energy efficiency of the set-top boxes ("STB") that consumers use to access video services and the modems and routers (small network equipment, or "SNE") they use to access Internet service. The primary objective of the CEEVA STB¹ and CEEVA SNE² programs is to improve the energy efficiency of set-top boxes and small network equipment while promoting innovation and introduction of new features without compromising the customer experience.

The core commitment of each program is that 90% of new devices meet efficiency levels prescribed by each CEEVA agreement. In addition to procuring energy-efficient devices, the signatories provide public access to information about the energy consumption characteristics of reported devices.

The Data Aggregator, D+R International (D+R), oversees these commitments while continuing to monitor the effectiveness of CEEVA year-over-year, including through the publication of this Annual Report.

In 2022, 99.6% of all new set-top boxes procured met the efficiency levels specified in the agreement. In the six years since the Agreement's commitments initiated, the weighted average energy consumption for new set-top boxes has declined by 61%, as shown in Figure 1 below. These conclusions are based on 2022 procurement data and the results of independent testing and auditing described in this report.





<sup>&</sup>lt;sup>1</sup>Canadian Energy Efficiency Voluntary Agreement for Set-Top Boxes (CEEVA STB), available at <a href="https://www.energyefficiency-va.ca/wp-content/uploads/2020/05/CEEVA-STB-as-Amended-Jan-2020.pdf">https://www.energyefficiency-va.ca/wp-content/uploads/2020/05/CEEVA-STB-as-Amended-Jan-2020.pdf</a>.

<sup>2</sup>Canadian Energy Efficiency Voluntary Agreement for Small Network Equipment (CEEVA SNE), available at <a href="https://www.energyefficiency-va.ca/wp-content/uploads/2022/09/CEEVA-SNE-Amendment-Effective-2022\_01\_01.pdf">https://www.energyefficiency-va.ca/wp-content/uploads/2022/09/CEEVA-SNE-Amendment-Effective-2022\_01\_01.pdf</a>

For the third consecutive year, each service provider signatory reported that 100% of its new SNE purchases in 2022 met these efficiency levels. The efficiency of SNE relative to their capability has increased since 2020. As shown in Figure 2, reports indicate a 43% decrease in the weighted average power relative to broadband download speeds since reporting began in 2020.

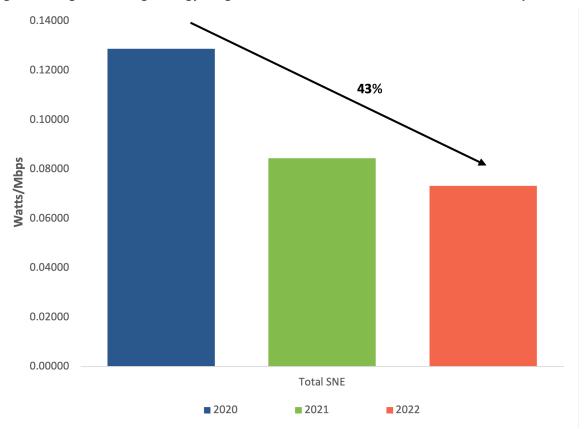


Figure 2: Weighted Average Energy Usage of New SNE, Relative to Broadband Download Speed 2020-2022

These figures were calculated by dividing the average idle power of each equipment type as verified by D+R in this report by the average fixed mean broadband download speed reported by Ookla. For 2020, the average download speed was calculated from the Q3 2020 regional speed data. For 2021 and 2022, the average download speed was calculated from the July, August, and September data. The mean fixed broadband speed data is no longer publicly available through Ookla. The 2020, 2021, and 2022 fixed broadband speed data was collected before it was removed from the website.

#### **OVERVIEW OF CEEVA**

# **CEEVA Objective**

The primary objective of CEEVA is to encourage deployment of energy-efficient set-top boxes and small network equipment while allowing for innovation and advances in rapidly changing technologies and supporting the customer experience. By achieving this objective, CEEVA aims to improve the health of Canada's natural environment and reduce Canada's carbon footprint in a manner that supports innovation and the provision of high-quality service to meet customers' demands.

Given the nature of the North American consumer electronics market, CEEVA generally employs the same technical standards and test methods used in similar voluntary agreement programs in the United States<sup>3</sup>, coupled with provisions specific to Canada - including terms for the active participation of NRCan.

<sup>&</sup>lt;sup>3</sup>Voluntary Agreement for Ongoing Improvement to the Energy Efficiency of Set-Top Boxes, <a href="https://www.energy-efficiency.us/library/pdf/Set-top-Box-Voluntary-Agreement-2021.pdf">https://www.energy-efficiency.us/library/pdf/Set-top-Box-Voluntary-Agreement-2021.pdf</a>. Voluntary Agreement for Ongoing Improvement to the Energy Efficiency of Small Network Equipment, <a href="https://www.energy-efficiency.us/library/pdf/SNE-VoluntaryAgreement.pdf">https://www.energy-efficiency.us/library/pdf/SNE-VoluntaryAgreement.pdf</a>.

### **CEEVA Signatories and Steering Committee**

CEEVA signatories and participants are listed below. Each signatory and non-signatory member listed has representation on the Steering Committee.

#### **Service Provider Signatories**

- Bell Canada
- Cogeco
- Rogers Communications
- Shaw Communications
- Videotron

#### **Manufacturer Signatories**

- CommScope (formerly ARRIS)
- EchoStar Technologies LLC (CEEVA STB only)
- Vantiva (formerly Technicolor)

#### **Non-Signatory Members of the Steering Committee**

- Natural Resources Canada (NRCan)
- CableLabs®
- Consumer Technology Association® (CTA®)

The Steering Committee was established to discuss, review, and coordinate both CEEVA agreements. Its purpose includes ensuring that the following goals of CEEVA are met:

- Guaranteeing Canada-focused agreements that take into account the North American marketplace for set-top boxes and SNE;
- Creating a simplified, transparent, and accountable process for evaluating and reporting energy consumption and compliance with energy-efficiency commitments;
- Supporting a consensus approach to decision making, with votes used in very limited circumstances; and,
- Promoting innovation and avoiding disruption of Canadian consumers and the Canadian market.

Additionally, the Steering Committee selects the Data Aggregator responsible for compiling and reporting data from each signatory and publishing the annual reports. D+R was first appointed as the Data Aggregator for CEEVA STB in 2017, and has continued in this role in 2022, serving as the Data Aggregator for both CEEVA STB and CEEVA SNE.

# **Energy Efficiency Commitments**

The service providers' primary commitment is that 90% of each of the new set-top boxes and small network equipment devices they receive each year will meet energy efficiency levels prescribed by CEEVA. These levels are continuously reviewed for potential improvements and for updates to reflect market and technology developments. CEEVA aligns with level values used in similar voluntary agreement programs in the United States for each of these types of devices.

In 2022, both CEEVA STB and SNE commitments were based on the second generation, "Tier 2", of level values. CEEVA signatories and their device and component suppliers participated in the development of future more energy-efficient tiers for North America to be used in CEEVA and the U.S. voluntary agreements. For set-top boxes, the new Tier 3 levels became applicable to purchases effective January 1, 2023 and will be used to measure performance in the next Annual Report. An even more rigorous set of Tier 4 allowances will become applicable on January 1, 2025, with an emphasis on further improvement to the IP non-PVR set-top box category that is expected to represent an increasing majority of new devices in the future. For SNE, a new Tier 3 will become applicable on January 1, 2024.

## **Data Aggregator Role**

The Data Aggregator is a third-party organization selected by the Steering Committee. Pursuant to CEEVA, the Data Aggregator must aggregate and analyze confidential procurement data submitted by the service provider signatories to determine compliance with CEEVA commitments. Additionally, this role includes verifying the test results of each set-top box and SNE reported by service providers. If any of the commitments are not met, the Data Aggregator initiates a remedial process following the procedures set forth in CEEVA.

In addition to aggregating and analyzing the annual data submissions from each signatory, the Data Aggregator is also tasked with auditing one randomly selected service provider's procurement figures each year for each program. The successful results of the 2022 audits are summarized in Appendix D.

#### **New Feature Allowances**

To keep pace with fast-changing technologies and consumer demands, CEEVA includes a process that enables parties to develop and deploy set-top boxes and SNE with new energy-consuming features without seeking advance approval of a new energy allowance for that feature. Without this flexibility, innovation and competition could be stifled, and consumers could face delays in obtaining new features and services, while providers would be deprived of first-mover advantages in bringing new capabilities to market.

If a service provider deploys a set-top box or SNE that includes a new feature without an allowance and the applicable Tier levels are exceeded, it may set and report an appropriate initial allowance for the power consumption of said feature when reporting the device. The Steering Committee will review the best available evidence to set a new allowance for that feature within six months. In 2022, as part of the new features process, the Steering Committee approved a proposal to enable parties to take one new SNE allowance that had already been adopted in the Tier 3 set of allowances for a 2.5 Gigabit Ethernet LAN port connected during test, which was not covered by Tier 2. No new feature allowances were reported for STBs in 2022.

#### **CEEVA STB**

Canadian Pay TV providers deliver traditional television service to approximately 9.5 million households using a variety of specialized devices referred to as set-top boxes. These devices allow homes to receive encrypted television programming and related video services from providers. They also support a variety of services such as program guides, Personal Video Recorders (PVRs), and multi-room viewing, all of which help to deliver reliable viewing and enhance the customer experience. Set-top boxes vary among service providers and include both hardware components and software programming which are updated frequently to deliver the newest services to customers.

All set-top boxes require power to operate. To help improve the energy efficiency of these devices, five of the largest Pay TV service providers, manufacturers of set-top boxes, and other supporting organizations participate in CEEVA STB. This Report classifies the set-top boxes received by the service provider signatories in 2022 into two categories:

- **Personal Video Recorders (PVR):** Set-top boxes with features that enable recording and playback of video content from a local hard disk drive or other local storage.
- **Non-PVRs:** Set-top boxes that do not include a local hard disk drive or other local storage for recording and playback of video content.

### **Set-Top Box Market Coverage**

The signatories established the objective that CEEVA STB include service providers whose combined customer base represents at least 85% of the residential Canadian Pay TV market. In 2022, the signatories served about 7.9 million subscribers, accounting for approximately 81% of the total residential Pay TV market.<sup>5</sup>

### **Set-Top Boxes Covered**

This report covers all new set-top boxes received by service provider signatories in 2022. New set-top boxes do not include any units that have been refurbished.

### **Set-Top Box Testing**

To demonstrate that the set-top boxes purchased by service provider signatories met the applicable efficiency levels, CEEVA STB requires all set-top boxes to be tested running the service provider's software as it is normally installed for an end user. Testing must be conducted by a Steering Committee-approved organization with ISO 17065 or 17025 accreditation and/or recognized by the Standards Council of Canada for set-top box testing.

For the 2020 and 2021 reporting years, the testing requirement was waived due to the COVID-19 pandemic and the restrictions placed on travel and lab access for signatories and testing organizations. The testing requirement resumed during the 2022 reporting year, and all five service provider signatories submitted their accredited third-party testing results to the Data Aggregator. The Data Aggregator verified the test results and energy consumption values against the reported values and Tier 2 requirements. All models tested at or below the energy consumption values reported by signatories. The evaluation of the test results against Tier 2 efficiency levels concluded that all but one model met Tier 2.

<sup>&</sup>lt;sup>4</sup>Total subscriber count was taken as of Q3 2022, based on data from the Canadian Radio-television and Telecommunications Commission, available at <a href="https://crtc.gc.ca/eng/publications/reports/PolicyMonitoring/">https://crtc.gc.ca/eng/publications/reports/PolicyMonitoring/</a>

<sup>&</sup>lt;sup>5</sup>The largest non-signatory, TELUS, serves a significant portion of the market not covered by CEEVA STB. TELUS Corporation Fourth Quarter 2022, "Telus 2022 Annual Report", available at <a href="https://www.telus.com/en/about/investor-relations/reports/2022?INTCMP=VAN\_annualreport">https://www.telus.com/en/about/investor-relations/reports/2022?INTCMP=VAN\_annualreport</a>.

## **Set-Top Box Service Provider Commitments**

The service providers' primary commitment under CEEVA STB in 2022 is that 90% of the new set-top boxes that each signatory receives each year will meet CEEVA STB's Tier 2 energy-efficiency levels. The service providers have also committed to provide information to consumers about the general energy consumption characteristics of set-top boxes that they receive, and to monitor and ensure the ongoing effectiveness of CEEVA STB by reviewing its terms annually.

### **Report on Set-Top Box Procurement**

In total across all service provider signatories, 99.6% of set-top boxes received met Tier 2 levels in 2022. This success is nearly the same as the 99.8% rate achieved in 2021 and represents an increase in compliance since the 97.3% rate reported in 2018, the first year in which the procurement commitment was in effect.

Table 1 shows the number of set-top boxes received by service providers since the first year of CEEVA STB, and the percentage that met the Tier 2 efficiency levels each year.

Table 1: Received Set-Top Box Units by Category 2017-2022

	2	2017		2018		2019		2020		2021		2022	
Category	Received Units	Percent Meeting Tier 2 Levels EARLY	"Received Units"	"Percentage of Units Meeting Tier 2 Levels"	"Received Units"	"Percentage of Units Meeting Tier 2 Levels"	Received Units		Received Units	Percentage of Units Meeting Tier 2 Levels	Received Units	Percentage of Units Meeting Tier 2 Levels	
PVR	876,729	91.0%	894,532	94.0%	442,258	93.4%	247,302	93.3%	249,872	98.6%	316,390	96.9%	
Non-PVR	1,137,735	77.0%	1,133,194	100.0%	1,349,190	100.0%	1,585,340	100.0%	1,546,039	100.0%	2,022,903	100.0%	
Total	2,014,464	86.0%	2,027,726	97.3%	1,791,448	98.4%	1,832,642	99.1%	1,795,911	99.8%	2,339,293	99.6%	

The commitment to meet Tier 2 did not start until 2018, but early compliance was measured in 2017. 100% of all models were Tier 1 compliant in 2017.

# **Set-Top Box Energy-Efficiency Trends and Baseline**

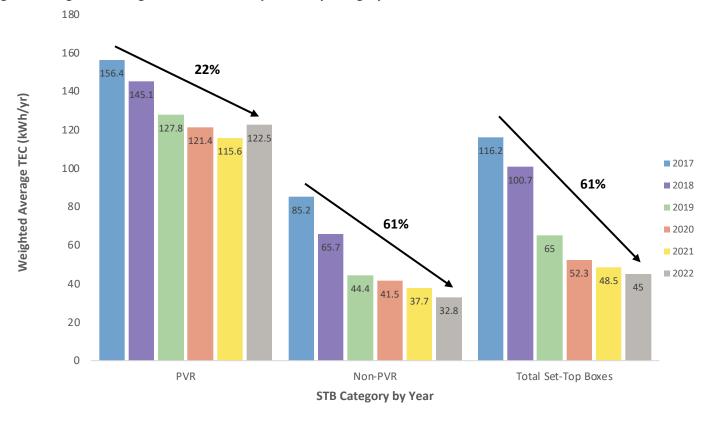
The weighted average Typical Energy Consumption<sup>6</sup> (TEC) for new set-top boxes received by the service provider signatories in 2022 was 122.5 kWh/year for PVRs and 32.8 kWh/year for non-PVRs. These figures represent a 6% year-over-year increase for PVRs and a 13% year-over-year decline for non-PVRs from 2021. Even though there was a slight increase in weighted average TEC for PVRs, there was an overall 7% decrease in weighted average TEC for all set-top boxes procured in 2022 and a 61% decline compared to 2017, the baseline established by CEEVA STB for measuring energy-efficiency trends. These declines, illustrated in Table 2 and Figure 3 below, are particularly noteworthy given customers' continued demand for increased functionality in these devices.

Table 2: Weighted Average TEC of New Set-Top Boxes, by Category 2017-2022

Cata manna	Weighted Average TEC (kWh/yr)					Percent Change						
Category	2017	2018	2019	2020	2021	2022	2017-2018	2018-2019	2019-2020	2020-2021	2021-2022	2017-2022
PVR	156.4	145.1	127.8	121.4	115.6	122.5	-7%	-12%	-5%	-5%	6%	-22%
Non-PVR	85.2	65.7	44.4	41.5	37.7	32.8	-23%	-32%	-6%	-9%	-13%	-61%
Total Set-Top Boxes	116.2	100.7	65.0	52.3	48.5	45.0	-13%	-35%	-19%	-7%	-7%	-61%

<sup>&</sup>lt;sup>6</sup>TEC is the product of a method for evaluating energy consumption through a calculation of the expected typical energy consumption for a specific model of set-top box during a one-year period, expressed in units of kWh/year.

Figure 3: Weighted Average TEC of New Set-Top Boxes, by Category 2017-2022



Across all set-top box categories, there has been a 61% reduction in the weighted average TEC of new purchases since 2017. These savings are driven in part by the decline over the five years in the procurement of PVRs, which generally consume more energy than non-PVR devices. Service providers have deployed whole-home architectures that enable customers to view recorded content throughout their home using a single PVR, and some have deployed cloud-based services that enable customers to record and view recorded content without any PVR at all. The impact of the growth of these innovative offerings is illustrated in Table 3, below, which demonstrates the increase in non-PVRs and decrease in PVRs as a percentage of total new set-top boxes received each year from a nearly even distribution to a distribution dominated by non-PVRs.

Table 3: Percentage of Set-Top Boxes Received by Category 2017-2022

Category/Received Units	2017	2018	2019	2020	2021	2022
PVR	44%	44%	25%	13%	14%	14%
Non-PVR	56%	56%	75%	87%	86%	86%

In summary, the improved energy efficiency of models and the shift to a greater proportion of lower-powered models have combined to dramatically reduce the overall energy usage of new set-top box purchases.

#### **CEEVA SNE**

The service provider signatories provided wired broadband Internet services to approximately 9.9 million Canadian residential customers. The service provider signatories have each committed that 90% of their new modems, routers, and other SNE used to serve these customers meet prescribed efficiency levels beginning January 1, 2021. In the first two years that these commitments were in effect, 100% of the new units received by the service provider signatories in 2021 and 2022 met CEEVA SNE's Tier 2 efficiency levels.

### **Small Network Equipment Covered**

CEEVA classifies SNE into three categories:

- **Broadband Modems:** Simple network devices that enable high-speed data service with a Wide Area Network (WAN) interface to a service provider wired or optical network, and typically a single Local Area Network (LAN) interface for the customer premise network. The Broadband Modem category does not include devices with integrated router or IEEE 802.11 (Wi-Fi) wireless access point functionality.
- Integrated Access Devices (IAD): Broadband network devices include a WAN interface to a service provider wired or optical network, and one or more of the following functions on the LAN interface: multiport routing, Wi-Fi wireless access point functionality, and/or Voice over Internet Protocol (VoIP).
- Local Network Equipment (LNE): Devices that do not have a direct interface to a service provider wired or optical network. This category consists principally of routers, but also includes wireless access points, switches, and network extenders that bridge or extend a LAN beyond its physical limitations.<sup>7</sup>

The commitment effective date for CEEVA SNE began on January 1, 2021. All new SNE received by service provider signatories after the commitment effective date are covered. This is the second Annual Report in which the procurement commitments are in effect.

### **Small Network Equipment Testing**

Products procured after January 1, 2021, are required to be tested by a Steering Committee-approved organization with ISO 17065 or 17025 accreditation and/or recognized by the Standards Council of Canada for SNE testing. Similar to CEEVA STB, testing requirements were waived for 2021 as a result of the COVID-19 pandemic and restrictions placed on travel and lab access. The testing requirements were reinstated for the 2022 reporting year, and the test results were verified to be consistent with the reported power levels for all models tested. However, one model reported was missing an official test report of the model on that signatory's network. The signatory advised this test was omitted by oversight. Verified test data for that particular model is available to confirm that it meets the CEEVA efficiency levels because that model is also used by other CEEVA and U.S. voluntary agreement signatories. D+R has directed the signatory to ensure that it provides verified test results for the model by the time of its next annual report.

# **Small Network Equipment Service Provider Commitments**

The service providers' primary commitment under CEEVA SNE is that 90% of the new units that each signatory receives each year will meet CEEVA SNE's energy-efficiency levels. Service providers have also committed to inform consumers about the general energy consumption characteristics of SNE that they receive and to take reasonable steps to monitor the effectiveness of CEEVA SNE by reviewing its terms annually.

<sup>&</sup>lt;sup>7</sup> Definitions of these categories are provided in Annex A of CEEVA SNE, <a href="https://www.energyefficiency-va.ca/wp-content/uploads/2019/12/CEEVA-SNE-Final-12-17-19.pdf">https://www.energyefficiency-va.ca/wp-content/uploads/2019/12/CEEVA-SNE-Final-12-17-19.pdf</a>.

# **Report on Small Network Equipment Procurement**

In 2022, 100% of new SNE purchased by the service provider signatories met the CEEVA SNE energy-efficiency levels, as shown in Table 4 below.

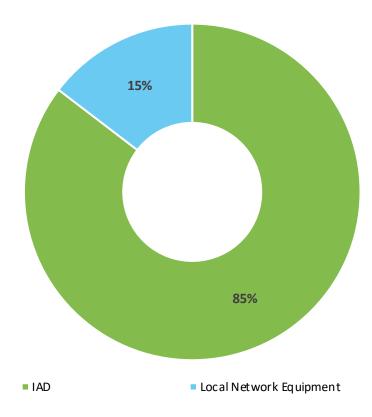
Table 4: Total Units Received in 2022 and Number Meeting Energy-Efficiency Levels, by Small Network Equipment Type

Category	Received Units	Number of Units Meeting Tier 2 Levels	Percentage of Units Meeting Tier 2 Levels	
IAD	1,988,895	1,988,895	100.0%	
LNE	340,597	340,597	100.0%	
Total	2,329,492	2,329,492	100.0%	

The service provider signatories did not report receipt of any new broadband modems in 2022.

IADs represent 85% of reported products and LNE represents 15%. There were no broadband modems reported in 2022. Figure 4 shows the category breakdown, by percentage, of the units purchased.

Figure 4: Small Network Equipment, by Equipment Type



# **Small Network Equipment Energy Efficiency**

While the weighted average power of set-top boxes has sharply declined under CEEVA, securing absolute energy reductions for SNE is more challenging as consumers increasingly demand support for faster Internet speeds and stronger Wi-Fi signals that require additional power in SNE. Nonetheless, the total weighted average power of new SNE declined by more than 5% from 2020 to 2022. Details of the new SNE received by the service provider signatories in 2022 are provided in Appendix B. The energy efficiency of each model is assessed based upon its particular suite of functions and capabilities, which vary widely between IADs and LNE. The weighted average power of each of the categories reported for CEEVA SNE is shown in Table 5 below.

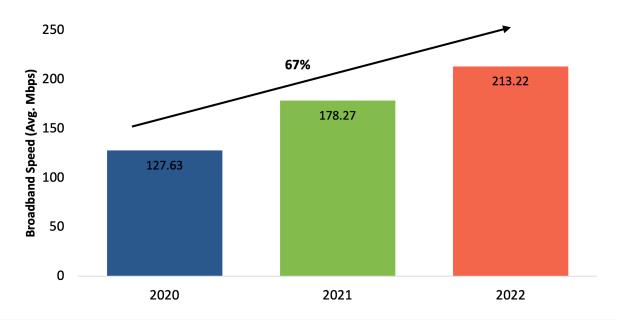
Table 5: Weighted Average Idle Mode Power Consumption for Small Network Equipment Purchased in 2020-2022

SNE Category	Weighted Average Power (in Watts)	Weighted Average Power (in Watts)	Weighted Average Power (in Watts)	
	2020	2021	2022	
IAD	20.46	17.85	17.13	
LNE	4.30	6.23	6.75	
Total Weighted Average	16.44	15.06	15.61	

The increase in per-unit LNE power is less concerning than it may appear because, based on the models reported, the increase is attributed to a shift to models of network extenders that use more power per unit but typically require fewer units per home, resulting in an overall energy savings. The newer models support additional radios and more MIMO spatial streams, which support better Wi-Fi coverage throughout the home. A single unit of these more capable network extenders typically replaces two or three of the lower-power network extenders, reducing the overall power consumed in the home.

The energy usage of SNE should also be evaluated not only on year-to-year comparisons of nominal power, but also on the overall efficiency of products relative to their capability. Average fixed consumer broadband speeds in Canada have increased by over 67% from 2020 to 2022, as shown in Figure 5. Support for these higher speeds requires more energy for processing, memory, and other functions. Moreover, new SNE is designed to be capable of supporting the even greater demands anticipated in the future over the expected lifespan of devices.

Figure 5: Average Fixed Broadband Download Internet Speed 2020-20228



The average weighted power of new SNE relative to broadband speed delivered has decreased by 43% from 2020 to 2022<sup>9</sup>. With increased speeds and functionality of devices, this report finds that the signatories are delivering SNE functionalities more efficiently. Future reports will monitor this trend and evaluate its impact on SNE energy usage and efficiency.

Ookla, Speedtest<sup>®</sup> Canada's Mobile and Fixed Broadband Internet Speeds (Q3 2020 & Q3 2021), <a href="https://www.speedtest.net/global-index/canada#mobile">https://www.speedtest.net/global-index/canada#mobile</a>. (The mean fixed broadband speeds are no longer publicly available through Ookla, Speedtest<sup>®</sup>. The 2022 mean fixed broadband speeds were collected before they were removed from the website.)

<sup>&</sup>lt;sup>9</sup> As noted in Figure 2, D+R calculated a 43% decrease in weighted average energy usage of new SNE relative to broadband download speed from 2020-2022.

#### **ENERGY-EFFICIENCY INFORMATION FOR CONSUMERS**

All service provider signatories committed to provide their subscribers and prospective customers with reasonable access to energy-efficiency information about reported set-top boxes and small network equipment. This information allows consumers to learn about their options for energy-efficient devices. Links to this information are shown in Appendix C and posted online at <a href="https://www.energyefficiency-va.ca">www.energyefficiency-va.ca</a>.

#### **CONCLUSION**

CEEVA STB continued to achieve success in 2022, with a 61% reduction in weighted average energy use of new set-top boxes since 2017. These improvements in energy efficiency are widespread, with 99.6% of new set-top boxes meeting Tier 2 energy levels in 2022. 100% of new SNE devices met the applicable Tier 2 energy levels in 2022 and the total weighted average energy usage declined by more than 5% compared to 2020, even with a 67% increase in fixed download broadband speeds. D+R will continue to monitor progress and developments for both set-top box and SNE energy efficiency in future reports.

# APPENDIX A: TIER 2 SET-TOP BOXES RECEIVED IN 2022 BY SERVICE PROVIDER SIGNATORIES

Table 6 lists the reported TEC for new Tier 2 set-top box models received by CEEVA STB service provider signatories in 2022. These values are reported TEC, rather than calculated TEC. In CEEVA STB, service providers have the option to publish a "reported TEC" that rounds up calculated TEC values for reporting purposes to account for production variances. Modal power and reported TEC figures in this Appendix are rounded up to the next one-tenth digit (e.g., 99.11 kWh/year would be rounded up to 99.2 kWh/year). Please note that the same model could have variances in TEC for several reasons, including differences in reported versus calculated TEC, enabling of different product features, and/or deployment of the device by service providers running different software. CEEVA STB calculates maximum allowable TEC for a product using the base-type allowances outlined in Table 7 and the feature allowances outlined in Table 8. Table 8 also includes descriptions of the features abbreviated in Table 6 in the "Claimed Allowances" column. CEEVA STB sets forth rules for how to claim feature allowances, so the column for claimed allowances lists only the features used when calculating the maximum allowable TEC for the specific product to qualify toward meeting the signatory's commitment.

Table 6: Tier 2 Set-Top Boxes Received by Service Provider Signatories in 2022

	Set-Top Boxes Rec	et-Top Boxes Received by Service Provider Signatories in 2022		GI : 101	Reported Mo	dal Power (W)	TEC (1301 / )	
Service Provider	Base Type	Primary Function	Manufacturer	Model No.	Claimed Allowances	On	Sleep	TEC (kWh/yr)
Bell	Thin Client	Non-DVR	Dish Technologies	7500	Adv Video, APD, HD, HNI, M-HNI, HEVP	5.4	5.2	46.0
Bell	Satellite	DVR	Dish Technologies	9500	Adv Video, APD, DVR, HD, HNI, M-HNI, S-DVR, MS, HEVP	15.2	15.1	132.0
Bell	Satellite	Non-DVR	Dish Technologies	6500	Adv Video, APD, HD	7.7	7.6	67.0
Bell	IP	DVR	CommScope	5662	Adv Video, DVR, HD, HNI, S-DVR, MS, W-HNI, MIMO- 5(4), HEVP, UHD-4	15.9	12.8	128.0
Bell	IP	Non-DVR	Askey Computer Corp	STI6130	Adv Video, HD, HNI, W-HNI, MIMO-2.4(2), MIMO-5(2)	2.2	1.2	16.0
Bell	IP	Non-DVR	CommScope	7802	Adv Video, HD, HNI, W-HNI, MIMO-2.4(2), MIMO-5(2), HEVP, UHD-4	4.3	2.7	33.0
Cogeco	IP	Non-DVR	Vantiva (Technicolor)	UIW4020COG	Adv Video, HD, HNI, W-HNI, MIMO-2.4(3), MIMO-5(3), HEVP, UHD-4	5.0	2.9	40.0
Cogeco	Cable	Non-DVR	ARRIS	DCX525/0310/001 Phase 1	Adv Video, HD, HNI	7.7	7.3	66.0
Cogeco	IP	Non-DVR	Sagemcom	DIW3930	Adv Video, HD, HNI, W-HNI, MIMO-2.4(3), MIMO-5(3), HEVP, UHD-4	4.0	2.4	32.0
Cogeco	IP	Non-DVR	Evolution Digital	IPH3004HDM	Adv Video, HD, HNI, M-HNI	6.3	5.2	53.0
Rogers	IP	Non-DVR	Sercomm	SCXi11BEI	Adv Video, HD, HNI, W-HNI, MIMO-2.4(2), MIMO-5(2), HEVP, UHD-4	3.9	2.4	30.0
Shaw	IP	Non-DVR	ARRIS	AX061AEI	Adv Video, HD, HNI, W-HNI, MIMO-2.4(2), MIMO-5(2), HEVP	4.0	3.1	40.0
Shaw	IP	Non-DVR	Vantiva (Technicolor)	TX061AEI	Adv Video, HD, HNI, W-HNI, MIMO-2.4(2), MIMO-5(2), HEVP	3.9	2.9	40.0
Shaw	Satellite	DVR	ARRIS	DSR830	Adv Video, DVR, HD, MS, MIMO-5(2)	12.7	11.8	110.0
Shaw	Satellite	Non-DVR	ARRIS	DSR800	Adv Video, HD, MIMO-5(2)	7.0	6.4	65.0
Shaw	IP	Non-DVR	Sercomm	SCXI11BEI	Adv Video, HD, HNI, W-HNI, MIMO-2.4(2), MIMO-5(2), HEVP, UHD-4	3.9	2.2	30.0
Videotron	IP	Non-DVR	Technicolor	Xi6-T	Adv Video, HD, HNI, W-HNI, MIMO-2.4(2), MIMO-5(2), HEVP, UHD-4	5.3	3.5	43.0
Videotron	IP	Non-DVR	Sercomm	SCXI11BEI	Adv Video, HD, HNI, W-HNI, MIMO-2.4(2), MIMO-5(2), HEVP, UHD-4	3.8	2.3	30.0
Videotron	IP	Non-DVR	ARRIS	Xi6-A	Adv Video, HD, HNI, W-HNI, MIMO-2.4(2), MIMO-5(2), HEVP, UHD-4	5.1	3.2	40.0

Table 7 lists the base type and allowances (kWh/year) for set-top boxes received in 2022 shown in Table 6.

**Table 7: Set-Top Box Base Allowances** 

Base Type	"Tier 2 Allowance (kWh/yr)"
Cable	45
Internet Protocol (IP)	45
Satellite	50
Thin Client	12

Table 8 lists the features, feature descriptions, and allowances (kWh/year) for set-top boxes received in 2022 shown in Table 6.

**Table 8: Set-Top Box Feature Allowances** 

Feature	Description	"Tier 2 Allowance (kWh/yr)"
Adv Video	Advanced Video Processing	8
APD	Automatic Power Down (4hrs)	-
DVR	Digital Video Recorder (DVR)	45
HD	High Definition (HD)	12
HEVP	High Efficiency Video Processing	10
HNI	Home Network Interface	10
M-HNI	MoCA HNI	12
MIMO-2.4	MIMO WiFi HNI 2.4	2
MIMO-5	MIMO WiFi HNI 5	4
MS	Multi-stream	8
S-DVR	Shared DVR	20
UHD-4	Ultra High Definition - 4K	5
W-HNI	WiFi HNI	15

# APPENDIX B: TIER 2 SMALL NETWORK EQUIPMENT RECEIVED IN 2022 BY SERVICE PROVIDER SIGNATORIES

Appendix B lists the Tier 2 SNE reported by the service provider signatories in 2022. Note that the same model deployed by different signatories could have variances in reported power for several reasons, including differences in reported versus measured power, enabling of different product features, and/or different software deployed on the device. Modal power figures in this Appendix are rounded up to the next one-hundredth digit (e.g., 5.126 watts would be rounded up to 5.13 watts). CEEVA SNE calculates maximum allowable idle power for a product using the base and feature allowances listed in Table 10, which includes descriptions of the features abbreviated in Table 9 in the "Claimed Allowances" column. CEEVA SNE sets forth rules for how to claim feature allowances, so the column for claimed allowances lists only the features used when calculating the maximum allowable idle power for the specific product to qualify toward meeting the signatory's commitment.

Table 9: Tier 2 Small Network Equipment Received by Service Provider Signatories in 2022

Signatory	Manufacturer	Model Number	Base Type	Claimed Allowances	Reported Idle Power (W)
Bell	Sagemcom	Valerie - Virgin Internet	IAD VDSL2	GigE Backup WAN, SFP Backup WAN Not Present, VDSL2 Simul WAN, GigE LAN(4), Wi-Fi (n) HP, Wi-Fi (ac) HP(2), Wi-Fi above 2x2 HP(6), 802.11n 256 QAM, FXS(2), USB 3(2), PCIe(2)	17.00
Bell	Sagemcom	Wi-Fi Pods (Gen2)	Basic LNE	GigE LAN(2), Wi-Fi (n) LP, Wi-Fi (ac) LP(2), Wi-Fi above 2x2 LP(2), 802.11n 256 QAM, Bluetooth, PCle(1)	6.50
Bell	Sagemcom	HomeHub 4000	IAD 10G EPON	GigE Backup WAN, GigE LAN(4), Wi-Fi (n) HP, Wi-Fi (ac) HP(2), Wi-Fi above 2x2 HP(6), 802.11n 256 QAM, FXS(2), USB 3, ZigBee, Z-wave	15.00
Bell	Sagemcom	Wi-Fi Pods (Gen3)	Basic LNE	GigE LAN(2), Wi-Fi (n) LP, Wi-Fi (ac) LP(2), Wi-Fi above 2x2 LP(2), 802.11n 256 QAM, Bluetooth, PCle(2)	6.50
Bell	Sagemcom	Giga Hub	IAD 10G EPON	GigE Backup WAN, GigE LAN(4), Wi-Fi (ac) LP, Wi-Fi above 2x2 LP(2), Wi-Fi (n) HP, Wi-Fi (ac) HP, Wi-Fi above 2x2 HP(4), 802.11n 256 QAM, FXS(2), USB 3, ZigBee, Z-wave	15.00
Cogeco	ARRIS	TG3452	IAD D3.1	GigE LAN(4), Wi-Fi (ac) LP, Wi-Fi above 2x2 LP(2), Wi-Fi (n) HP, Wi-Fi above 2x2 HP, MoCA, FXS(2), USB 3	18.00
Cogeco	Hitron	CODA 4589	IAD D3.1	GigE LAN(4), Wi-Fi (n) HP, Wi-Fi (ac) HP, Wi-Fi above 2x2 HP(3), MoCA, FXS(2), USB 3	17.00
Cogeco	Sagemcom	SuperPod	Basic LNE	GigE LAN(2), Wi-Fi (n) LP, Wi-Fi (ac) LP(2), Wi-Fi above 2x2 LP(2), 802.11n 256 QAM, Bluetooth, PCle(3)	6.50
Cogeco	CIG	SuperPod	Basic LNE	GigE LAN(2), Wi-Fi (n) LP, Wi-Fi (ac) LP(2), Wi-Fi above 2x2 LP(2), 802.11n 256 QAM, Bluetooth, PCle(3)	6.50
Cogeco	Sercomm	SuperPod	Basic LNE	GigE LAN(2), Wi-Fi (n) LP, Wi-Fi (ac) LP(2), Wi-Fi above 2x2 LP(2), 802.11n 256 QAM, Bluetooth, PCle(3)	7.00
Cogeco	Sagemcom	5681V	IAD 10G EPON	GigE LAN(2), FXS(2)	6.00
Cogeco	Sagemcom	3896M	IAD D3.1	GigE LAN(4), Wi-Fi (n) HP, Wi-Fi (ac) HP, Wi-Fi above 2x2 HP(4), 802.11n 256 QAM, FXS(2)	13.00
Cogeco	AdTRan	SDG 854-V6	Advanced LNE	GigE LAN(4), Wi-Fi (n) LP, Wi-Fi above 2x2 LP(2), Wi-Fi (ac) HP, Wi-Fi above 2x2 HP(2), 802.11n 256 QAM, USB 3, Bluetooth, 2.5 GigE LAN Active	11.00
Rogers	WNC	XE1v2	Basic LNE	GigE LAN, Wi-Fi (n) LP, Wi-Fi (ac) LP, Bluetooth	4.00
Rogers	Sagemcom	XE2	Basic LNE	GigE LAN(2), Wi-Fi (n) LP, Wi-Fi (ac) LP(2), Wi-Fi above 2x2 LP(2), 802.11n 256 QAM, Bluetooth, PCle(3)	6.50
Rogers	Vantiva (Technicolor)	XB7-T	IAD D3.1	GigE LAN(4), Wi-Fi (n) HP, Wi-Fi (ac) HP, Wi-Fi above 2x2 HP(4), 802.11n 256 QAM, FXS(2), Bluetooth, ZigBee, PCIe(2), AP 5K-10K DMIPS	16.00
Rogers	CommScope	XB7-C	IAD D3.1	GigE LAN(3), Wi-Fi (n) HP, Wi-Fi (ac) HP, Wi-Fi above 2x2 HP(4), 802.11n 256 QAM, FXS(2), Bluetooth, ZigBee, PCle(2), AP 5K-10K DMIPS, 2.5 GigE LAN Active	25.00
Rogers	Vantiva (Technicolor)	XB8	IAD D3.1	GigE LAN(3), Wi-Fi (ac) LP, Wi-Fi above 2x2 LP(2), Wi-Fi (n) HP, Wi-Fi (ac) HP, Wi-Fi above 2x2 HP(4), 802.11n 256 QAM, FXS(2), USB 2, Bluetooth, ZigBee, PCIe(3), AP 5K-10K DMIPS	17.50
Shaw	Sagemcom	XE2-SG	Basic LNE	GigE LAN(2), Wi-Fi (n) LP, Wi-Fi (ac) LP(2), Wi-Fi above 2x2 LP(2), 802.11n 256 QAM, Bluetooth, PCle(3)	6.50
Shaw	CommScope	XB7	IAD D3.1	GigE LAN(4), Wi-Fi (n) HP, Wi-Fi (ac) HP, Wi-Fi above 2x2 HP(4), 802.11n 256 QAM, FXS(2), Bluetooth, ZigBee, PCIe(2), AP 5K-10K DMIPS	23.00
Shaw	Vantiva (Technicolor)	XB7	IAD D3.1	GigE LAN(4), Wi-Fi (n) HP, Wi-Fi (ac) HP, Wi-Fi above 2x2 HP(4), 802.11n 256 QAM, FXS(2), Bluetooth, ZigBee, PCIe(2), AP 5K-10K DMIPS	15.50
Shaw	Vantiva (Technicolor)	XB8	IAD D3.1	GigE LAN(4), Wi-Fi (ac) LP, Wi-Fi above 2x2 LP(2), Wi-Fi (n) HP, Wi-Fi (ac) HP, Wi-Fi above 2x2 HP(4), 802.11n 256 QAM, FXS(2), USB 2, Bluetooth, ZigBee, PCIe(3), AP 5K-10K DMIPS	17.50
Videotron	Sagemcom	XE2-SG	Basic LNE	GigE LAN(2), Wi-Fi (n) LP, Wi-Fi (ac) LP(2), Wi-Fi above 2x2 LP(2), 802.11n 256 QAM, Bluetooth, PCle(3)	6.50
Videotron	CommScope	TG4482	IAD D3.1	GigE LAN(4), Wi-Fi (n) HP, Wi-Fi (ac) HP, Wi-Fi above 2x2 HP(4), 802.11n 256 QAM, FXS(2), Bluetooth, ZigBee, PCIe(2), AP 5K-10K DMIPS	22.20
Videotron	Hitron	NOVA-2004	IAD 10G EPON	GigE LAN(2), FXS(2)	7.00

Table 10 lists the base and feature allowances (in watts) and feature descriptions for SNE received in 2022 shown in Table 9.

#### **Table 10: Small Network Equipment Allowances**

Description	Descriptor	Allowance
Base Allowance: IAD Devices (by WAN interface) (watts)		
DOCSIS 3.1 No FDX	IAD D3.1	15.10
VDSL2 (8, 12a, 17a, but not 30a)	IAD VDSL2	4.50
10G EPON	IAD 10G EPON	13.00
Base Allowance: LNE (watts)		
Advanced LNE	Advanced LNE	3.50
LNE other than Advanced LNE	Basic LNE	1.50
Adders for Additional Backup WAN Interface		
Gigabit Ethernet WAN	GigE Backup WAN	0.40
SFP Not Present	SFP Backup WAN Not Present	0.70
Adders for Simultaneous Additional WAN Interface		
VDSL2 (8, 12a, 17a, but not 30a)	VDSL2 Simul WAN	3.20
Adders for LAN interfaces and Additional Functionality		
1 Gigabit Ethernet port	GigE LAN	0.20
2.5 Gigabit Ethernet port connected*	2.5 GigE LAN Active*	2.50
Wi-Fi IEEE 802.11n radio at 2.4 GHz or at 5.0 GHz with a conducted output power less than 200 mW per chain (up to 2x2, i.e. 400 mW)	Wi-Fi (n) LP	1.00
Wi-Fi, IEEE 802.11ac radio at 5 GHz with a conducted output power less than 200 mW per chain (up to 2x2, i.e. 400 mW)	Wi-Fi (ac) LP	1.80
Additional allowance per RF chain above a 2x2 MIMO configuration (e.g., for 3x3 and 4x4) with a conducted output power less than 200 mW per chain	Wi-Fi above 2x2 LP	0.30
Wi-Fi IEEE 802.11n radio at 2.4 GHz or at 5.0 GHz with a conducted output power greater than or equal to 200 mW per chain (up to 2x2, i.e. 400 mW)	Wi-Fi (n) HP	1.10
Wi-Fi, IEEE 802.11ac radio at 5 GHz with a conducted output power greater than or equal to 200 mW per chain (up to 2x2, i.e. 400 mW)	Wi-Fi (ac) HP	2.20
Additional allowance per RF chain above a 2x2 MIMO configuration (e.g., for 3x3 and 4x4) with a conducted output power greater than 200 mW per chain	Wi-Fi above 2x2 HP	0.30
Wi-Fi IEEE 802.11n at 2.4GHz supporting 256-QAM	802.11n 256 QAM	0.50
MoCA 1.1/2.0 Single Channel	MoCA	2.20
FXS	FXS	0.30
USB 2.0 - no load connected	USB 2	0.10
USB 3.0 - no load connected	USB 3	0.20
Built-in back-up battery	BATTERY	0.40
Bluetooth	Bluetooth	0.50
ZigBee	ZigBee	0.20
Z-wave	Z-wave	0.20
PCle Interface (Connected)	PCle	0.20
Application Processor 5K-10K DMIPS	AP 5K-10K DMIPS	1.00

<sup>\*</sup>The 2.5 GigE LAN port connected allowance is adopted from the approved Tier 3 schedule of allowances

# APPENDIX C: AVAILABILITY OF ENERGY-EFFICIENCY INFORMATION FOR CONSUMERS

The service provider signatories committed to providing reasonable, public access to energy-efficiency information for reported set-top boxes and small network equipment. The URLs for such information are posted below. Information for all companies is also available at <a href="https://www.energyefficiency-va.ca">www.energyefficiency-va.ca</a>.

**Table 11: Consumer Set-Top Box Energy-Efficiency Information** 

Service Provider Signatory	Consumer information Location
Bell	https://bce.ca/responsibility/key-documents/2021-bell-stb-energy-information.pdf
Cogeco	https://energyca.cablelabs.com/cogeco/
Rogers	https://energyca.cablelabs.com/rogers/
Shaw (Cable)	https://support.shaw.ca/t5/tv-articles/equipment-info-shaw-tv-box-energy-consumption/ta-p/5187
Shaw (Satellite)	https://www.shawdirect.ca/english/support/article?articleid=8389&languageid=1033
Videotron	https://energyca.cablelabs.com/videotron/

**Table 12: Consumer Small Network Equipment Energy-Efficiency Information** 

Signatory	Consumer Information Location
Bell	https://bce.ca/responsibility/key-documents/2021-bell-sne-energy-information.pdf
Cogeco	https://energyca.cablelabs.com/cogeco-sne/
Rogers	https://energyca.cablelabs.com/rogers-sne/
Shaw	https://support.shaw.ca/t5/internet-articles/equipment-info-shaw-internet-hardware-energy-consumption/ta-p/20568
Videotron	https://energyca.cablelabs.com/videotron-sne/

#### APPENDIX D: STB AND SNE ANNUAL PROCUREMENT AUDITS

CEEVA requires service provider signatories to submit annual procurement data to the Data Aggregator, D+R, which collects and analyzes the data and publishes the results in this Annual Report. To protect confidential information, all data in the Annual Report are aggregated. To verify the accuracy of the submitted information from each service provider, both CEEVA STB and CEEVA SNE require an annual audit of one service provider's procurement figures.

Accordingly, the Data Aggregator conducted audits of the 2022 procurement data of one randomly selected service provider per program, which were used to develop the findings published in this 2022 Annual Report. The service providers were selected at random using the "random" function in Excel, and were prompted to provide the Data Aggregator a list of all new set-top boxes received in 2022 for CEEVA STB and a list of all new small network equipment in the case of the signatory selected for CEEVA SNE. D+R also requested shipment details and specification sheets for each model procured in both cases.

D+R, as the Data Aggregator, has determined that the data submitted by each service provider as part of the audit are consistent with the annual reports submitted by each party.

